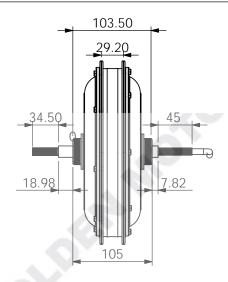
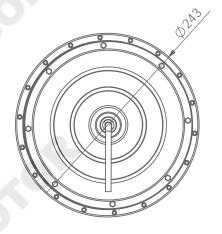
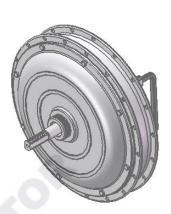
| 9 | VDC,Brushless,Spoke | Motor Type: | MOTOR |
|---|---|---|-------|
| | 48 VDC | Max.Efficiency Voltage: | |
| | 1000W @48 VDC | Continuous Duty Watts: | |
| | 15A @48 VDC | Continuous Duty Amps: | |
| | Standard:1100mm (OPTIONAL) | Motor Leads: | |
| | 1000W @48 VDC 15A @48 VDC Standard:1100mm | Voltage: Continuous Duty Watts: Continuous Duty Amps: | MOTOR |









NOTE:

1.ALL DIMENSIONS NOT SHOWN ARE THAT THE MANUFACTURES DISCRETION.
2.ANY CHANGES MADE IN MATERIAL OR DIMENSIONS MUST BE APPROVED BY GOLDENMOTOR.

| REL#: | | BY: TON | DATE: | DATE: 30/09/08 | | | | |
|--------------------------------------|--------------|-----------------|-----------|-----------------------|-----------------|--|--|--|
| Goldenor | GOLDEN MOTOR | | | | | | | |
| CHANGZHOU, JIANGSU P.R. CHINA 213000 | | | | | | | | |
| SCALE: N | ONE | USED ON: | | D | RWN BY: | | | |
| SHEET: 1 | OF 1 | ELECTRIC | CBICY | | CHKD BY: TOM | | | |
| 48V/1000W REAL WHEEL MOTOR | | | | | | | | |
| MATRL: | | | PART NO.: | | | | | |